## M5003 Series

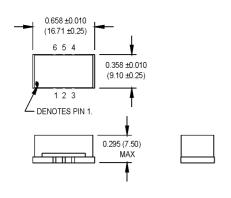
## 9x16 mm FR-4, 3.3 Volt, CMOS/TTL/PECL/LVDS, HPVCXO

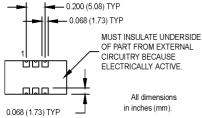


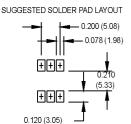




 Ideal for applications requiring long term (20 year) all-inclusive stability

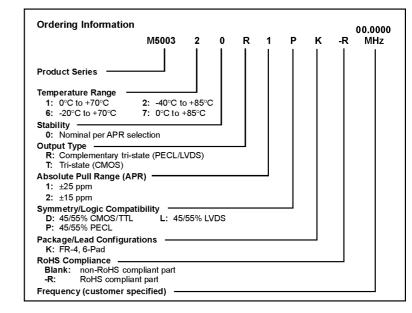






## **Pin Connections**

PIN	FUNCTION			
1	Control Voltage			
2	Tristate			
3	Gro und			
4	Output 1			
5	N/C or Output 2			
6	+Vdd			



	PARAMETER	Symbol	Min.	Тур.	Max.	Units	Condition/Notes
	Frequency Range	F	1		160	MHz	CMOS/TTL
	, , , , , , , , , , , , , , , , , , , ,		19.44		800	MHz	PECL/LVDS
	Operating Temperature	TA	(See Ordering Information)				
	Storage Temperature	Ts	-55		+105	°C	
	Frequency Stability	∆F/F	(See Ordering Information)				See Note 1
	Aging		•				
	1st Year				1.5	ppm	
	Thereafter (per year)				0.5	ppm	
	Pullability/APR		(See Order	ing Inform	nation)		Over Control Voltage
	Control Voltage	Vc	0.3	1.65	3.0	٧	
	Tuning Range				25	ppm/V	
	Modulation Bandwidth	fm	10			kHz	
	Input Impedance	Zin	50K			Ohms	
St.	Input Voltage	Vcc/Vdd	3.15	3.3	3.45	V	
ţi	Input Current	lcc/ldd	5		50	mA	CMOS/TTL
Electrical Specifications			50		120	mA	PECL
			5		75	mA	LVDS
	Output Type						CMOS/TTL/PECL/LVDS
	Load		2 TTL or 15 pF Max. 50 Ohms to Vcc -2 Volts				CMOS/TTL PECL
			100 Ohm differential load				LVDS
⊞	Symmetry (Duty Cycle)		(See Ordering Information)				
	Output Skew				50	ps	PECL
	Differential Voltage		250	375	500	mV	LVDS
	Logic "1" Level	Voh	2.5			V	CMOS/TTL
			2.2		2.4	V	PECL
			1.375			V	LVDS
	Logic "0" Level	Vol			0.5	V	CMOS/TTL
			1.4		1.7	V	PECL
					1.125	V	LVDS
	Rise/Fall Time	Tr/Tf	2.0		10	ns	CMOS/TTL
			0.25		3.0	ns	PECL/LVDS
	Tristate Function		Input Logic "1": output active Input Logic "0": output disables				Opposite tristate logic Available upon request
	Start up Time		10			ms	
	Phase Noise (Typical)	10 Hz	100 Hz	1 kHz	10 kHz	100 kHz	Offset from carrier
	@ 19.44 MHz	-60	-90	-120	-135	-148	dBc/Hz
	@ 155.52 MHz	-60	-90	-110	-120	-120	dBc/Hz
	@ 622.08 MHz	-60	-90	-100	-105	-105	dBc/Hz

Stability includes initial tolerance, deviation over temperature, supply and load variation, and aging for 20 years @ 25°C.

MtronPTI reserves the right to make changes to the product(s) and service(s) described herein without notice. No liability is assumed as a result of their use or application.



## MtronPTI Lead Free Solder Profile

